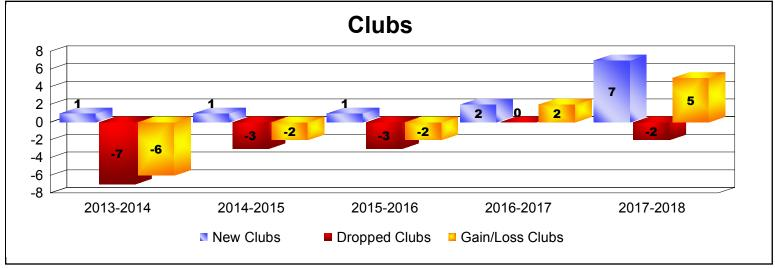
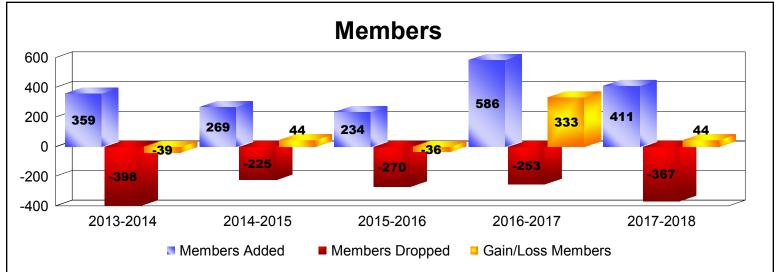
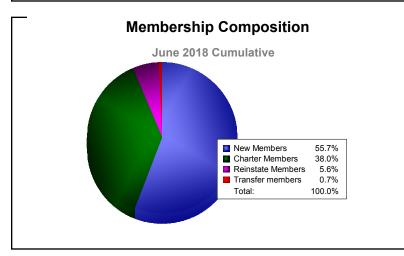
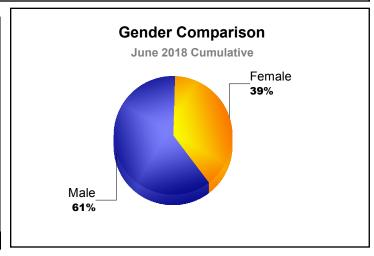
District 413 As of June 2018 Cumulative

Year	New Clubs	Dropped Clubs	Gain/ Loss Clubs	New Members	Charter Members	Reinstate Members	Transfer Members	Total Member Added	Total Members Dropped	Gain/ Loss Members
2013-2014	1	-7	-6	189	50	119	1	359	-398	-39
2014-2015	1	-3	-2	159	60	45	5	269	-225	44
2015-2016	1	-3	-2	164	51	15	4	234	-270	-36
2016-2017	2	0	2	490	75	20	1	586	-253	333
2017-2018	7	-2	5	229	156	23	3	411	-367	44
Average	2	-3	-1	246	78	44	3	372	-303	69









MBR0065 Page 1 of 1 8/27/2018 9:23:59AM